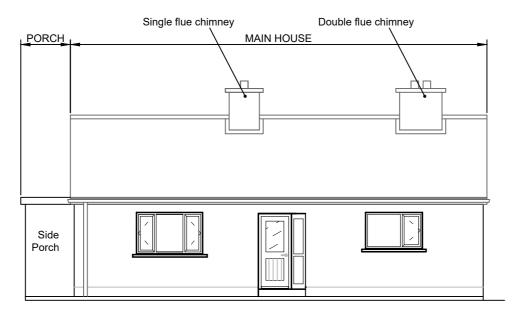
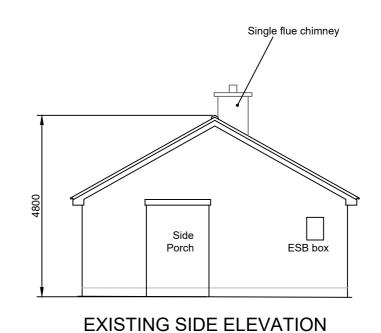
EXISTING FLOOR LAYOUT, ELEVATIONS AND SECTION



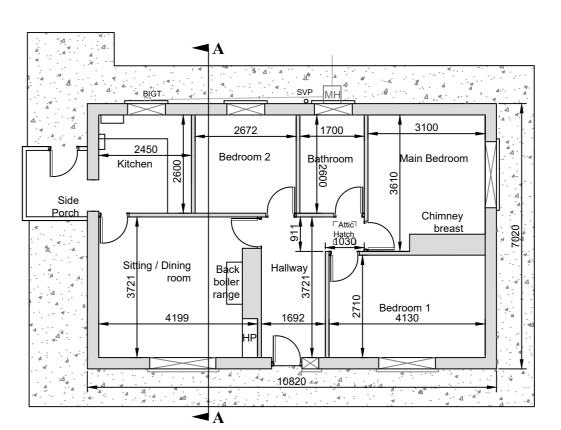
EXISTING SIDE ELEVATION

Double flue chimney



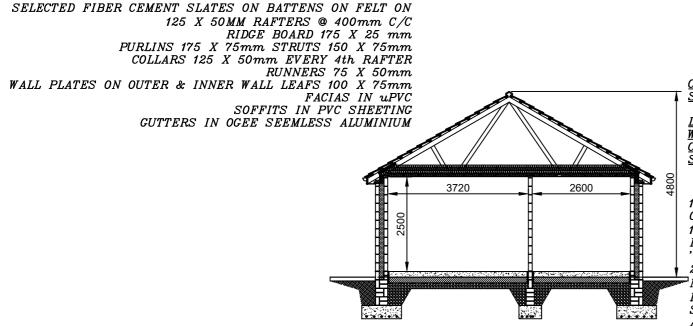
EXISTING FRONT ELEVATION

Double flue chimney Single flue chimney MAIN HOUSE 1290 **EXISTING REAR ELEVATION**





EXISTING FLOOR LAYOUT



CAVITY TO BE CLOSED AS PER DETAIL AS SHOWN ON STANDARD DETAILS SHEET

DETAILS OF AIRTIGHT MEASURES TO WINDOWS, EXTERNAL DOORS AND THE CEILING AS SHOWN ON STANDARD DETAILS SHEET

150mm THICK FLOOR SLAB IN 30N20 CONCRETE WITH POWERFLOAT FINISH ON 150mm AEROBORD PLATINUM (O.S.A.) FLOOR INSULATION ON 'MONARFLEX' (O.S.A.) RADON BARRIER ON 20mm LAYER BLINDING FINES MATERIAL ON MINIMUM 200mm THICK COMPACTED HARDCORE (AS DESCRIBED ON STANDARD DETAILS SHEET NO. 3) ON SUBSTRATE TRIMMED TO FIRM SURFACE AND DEVOID OF ALL ORGANIC MATTER

SECTION A-A

REVISION					NO.	DATE	BY
7		Contae Thiobraid Árann ounty Counci l					
	NG SECTION OFFICES, LIN	N MERICK ROAD, NENA	AGH, CO. TIPPERARY	7			
S.CARR DIRECTOR	OR OF HOUSING		. COONEY SENIOR ENGINEER				
DRAWING TITLE:	PART 8 - EXTENSION, REFURBISHMENT WORKS, TEMPORARY PLACEMENT OF MOBILE HOME AND RETENTION OF 2 SHEDS AT ROCKFOREST, KNOCK, ROSCREA - EXISTING FLOOR LAYOUT, ELEVATIONS AND SECTION						
DRAWN BY:		CHECKED BY:	SCALE	DWG No.			

A2 @ 1:100

RF - P8 - 04

EW OCT, 2022

MOC OCT, 2022